





COST ACTION BM1307 PROTEOSTASIS

E-NEWSLETTER

Issue 7/ FINAL ISSUE 2018

Our COST Action, BM1307- PROTEOSTASIS, has just ended. During all these 5 years, we have strived to bring together young and senior researchers, labs and companies, working on protein stability mechanisms in health and disease throughout Europe and associated countries.

You can find an overview of all our meetings, webinars, courses, short term missions, congresses and other activities through several communication tools and channels. Browse Twitter, Facebook and Youtube, where teaser videos of our activities are regularly uploaded. Indeed, you can easily find all these information and many more links at our Website:

http://cost-proteostasis.eu

This is the Newsletter with our latest news. Feel free to resend it to any of your colleagues (and see if you can find yourself and your colleagues in the group standing near the Acropolis at Athens, where our last meeting took place).



twitter.com/proteo stasis



www.youtube.com /channel/UCmQZiJ 9a4OfS97T6Q2q sA



www.facebook.com /pages/Proteostasi s/8391980928113 11



Go and visit our short video reports of our activities on



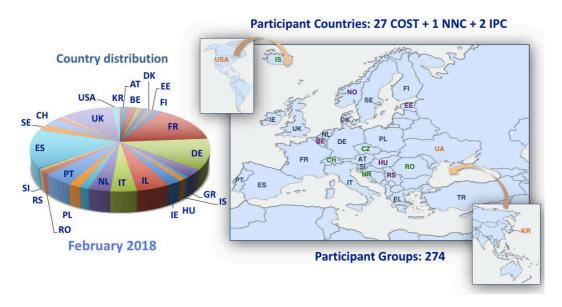




CURRENT STATUS OF THE NETWORK

PROTEOSTASIS Action is more than a list of meetings and workshops related to the proteostasis field, but also a means for generating new knowledge and training of young scientists, a translational think tank and a platform to generate collaborations, networking, joint grant applications.

Here is an overview of our wide geographic reach within Europe



Participation in COST activities is widely shared between all the countries.

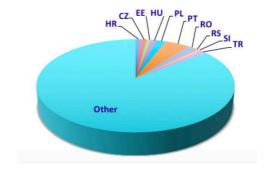
One of our best assets is the high participation level of Inclusiveness countries

Participants of Activities (426)

Country



Participant Groups from Inclusiveness Countries (40)



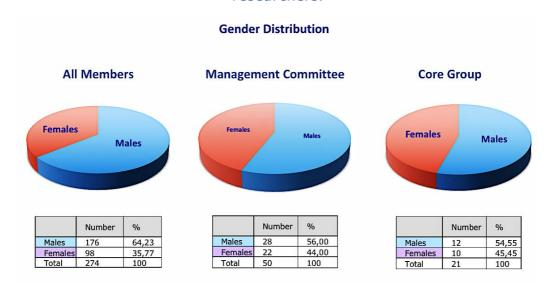






GENDER BALANCE OF THE NETWORK

Our COST Action aimed to favour equal gender distribution in the management committee and core group, slightly favouring females. We have also encouraged young female students to participate, as well as engaged young female researchers.



Organizers of Activities



One of our renowned group leaders, Prof. Frauke Melchior, has received the

2018 FEBS Women in Science Awards. CONGRATULATIONS!



Prof Frauke Melchior (member of Working Group 3)







PROTEOSTASIS contributions to COST Policy regarding Inclusiveness and Excellence has also received the following Recognitions

Wide.Net's Task 3.2 - Identification of success stories.

PROTEOSTASIS selected as a success story pending on
European Commission confirmation. Only project selected

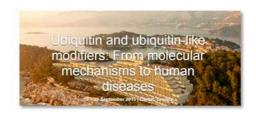
NOT coordinated by a Inclusiveness Target Country.



Organization of PROTEOSTASIS Activities in COST Inclusiveness Countries

EMBO Conference on Ubiquitin and ubiquitin-like modifiers: From molecular mechanisms to human diseases. PROTEOSTASIS MC and WG Meetings, 18th-22nd September 2015, Cavtat,

Croatia



11th International Meeting on Yeast Apoptosis (Organization: PROTEOSTASIS, IMYA), 29th September 2015-3rd October 2015, Porto, **Portugal**



3rd PROTEOSTASIS Action Meeting: PROTEOSTASIS and its Biological Implications, $2^{nd}-5^{th}\ November\ 2016,\ Lisbon,$ Portugal



"Ubiquitin and SUMO: from molecular mechanisms to system-wide responses" (Co- organized with EMBO) 15th- 19th September 2017, Dubrovnik, Croatia



MVB: Meeting on Vesicular Biology 16th – 17th February 2018, Portugal



STSMs from or to COST Inclusiveness Target Countries

4

13 STSMs Total

11 STSMs from ITC as origin laboratory
3 STSMs to ITC as destination laboratory







Activities performed during the last year May 2017-April 2018

MEETINGS AND WORKSHOPS

Proteostasis via the N-terminus





Nico Dissmeyer

11th- 13 September 2017, Halle, Germany

http://nterm2017.dbg-afgn.de/

EMBO Conference "Ubiquitin and SUMO: from molecular mechanisms to system-wide responses"





Frauke Melchior

15th- 19th September 2017, Dubrovnik, Croatia

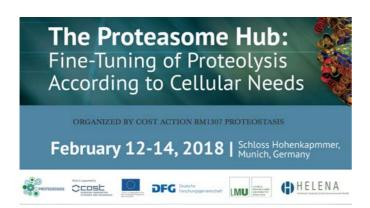
http://meetings.embo.org/event/17
-ubiquitin







The Proteasome hub: Fine-tuning of proteolytic machines according to cellular needs







Eyal Gur

Silke Meiners

12th-14th February 2018, Munich, Germany

http://cost-proteostasis.eu/eventcategory/meetings/

MVB: Meeting on Vesicular Biology





Henrique Girao

16th- 17th February 2018, Coimbra, Portugal

http://cost-proteostasis.eu/eventcategory/meetings/

YOU CAN FIND THE VIDEOS OF ALL SEMINARS IN OUR YOUTUBE CHANNEL https://www.youtube.com/channel/UCmQZiJ9a40fS97T602-q_sa







PROTEOSTASIS Final Meeting and 5th MC Meeting

Proteostatic Mechanisms in Health and Disease

The Final COST Action BM1307 Meeting 22-24 February 2018, Divani Palace Acropolis, Athens, Greece





Efthimios Skoulakis





Niki Chondrogianni

22nd-24th February 2018, Athens, Greece

http://www.proteostasis2018.gr/

DISSEMINATION MEETINGS

IUBMB Focused Meeting on Molecular aspects of aging and longevity (Dissemination Meeting)





Olivier Coux

16th-19th October 2017, Athens, Greece

http://www.iubmb2017aging.org/







TRAINING SCHOOLS & PRACTICAL COURSES

In vivo analysis of ubiquitylation and sumoylation

In vivo analysis of ubiquitylation and sumoylation Training school

ORGANIZED BY COST ACTION BM1307 PROTEOSTASIS













Gwenael Rabut
4th-9th September 2017, Paris, France

http://costproteostasis.eu/eventcategory/training-schools/

2nd IFOM Symposium - Advanced Lecture Course "Ubiquitin-assisted autophagy from mechanisms to pathology"





Simona Polo

11th-13th October 2017, Milan, Italy

https://www.ifom.eu/events/20 17-ubiquitin/







TRANSLATIONAL PROJECTS

This is a list of the translational projects that have been generated through this COST Action:

(I) Role of TRIM Ubiquitin ligases in systemic lupus erythematosus and Parkinson

> Meroni, Jefferies, Desagher, Hay, Ovaa, Blattner, El Oualid

(II) Tackling proteases: from fundamental mechanisms to clinical implications.

Clague, Urbé, Outeiro, Marfany, Holmberg-Still, Vitorino, Nicholson, JA Rodriguez

(III) Autophagy in physiology and pathology

Escalante, Danek, de Franceschi, Hermann, Menezes, Velayos-Baeza, Zoladek, Alonso

(IV) Cancer: Molecular pathways and clinical challenges

Carracedo, Barrio, Urruticoechea, Farràs, Soubeyran, MS Rodriguez

(V) Aging and Neurodegeneration: Diagnosis and therapeutics

> Scheper, Blattner, Sanz, Menezes, Chondrogianni, Korolchuk, Ferrús, Skoulakis

(VI) UPS disease biomarkers and potential drug targets

MS Rodriguez, Matthiesen, Vertegaal, Roué, Perez-Galan, Ovaa, Carracedo, Barrio, Hay

(VII) Bioactive compounds as potential therapeutic agents to protein misfolding diseases

Menezes, Skoulakis







IMPACT OF COST ACTION BM1307

The COST BM1307 Action has direct impact on creating a network for research collaborations, training of young scientists, and new applications and fruitful contacts with companies:

Description of the Impact	Type of Impact	Timing of Impact
Collaborations boosting creativity, technological improvement and mentoring putting together: experienced and ECI & basic and applied research	Scientific	Joint projects and publications
Synergy among the participants' existing research activities in this field and to develop novel approaches	Scientific	Meetings, STSMs, and other networking tools
Training diffusion within the European population of scientific knowledge and also into a number of applications with high clinical impact	Societal	Implementation of training schools that attract students new to the field within and out PROTEOSTASIS
Communication with the private sector research accelerators, frame for collaborations	Economic	Communication increased with the private sector, increase in the technology transfer efforts of the network. These basis can support the creation of spin offs and start ups in the future
New medical applications boosting rearch from collaborations in a variety of different diseases.	Economic & Societal	Technology sharing, new approaches to diseases, novel markers and innovative diagnosis, in the future

The research groups of COST BM1307 PROTEOSTASIS have been very active. This is a sample of the collaborations promoted within the Action:









SPECIAL THANKS TO THE CHAIR, VICE-CHAIR AND GRANT HOLDER FOR THEIR DEDICATION TO THIS ACTION

http://cost-proteostasis.eu/organization/

Chair



Rosa Barrio rbarrio@cicbiogune.es

Vice-Chair



Olivier Coux
olivier.coux@crbm.cnrs.fr

Grant Holder



Emilia Moreira Gholder1307@innarima.com

Tasks Coordinators

Translational Projects Proposals

Arkaitz Carracedo, Makis Skoulakis acarracedo@cicbiogune.es skoulakis@fleming.gr

STSMs Applications

Carina Holmberg-Still Carina.Holmberg@helsinki.fi

Training Schools Proposals

Olivier Coux olivier.coux@crbm.cnrs.fr

Meetings/Workshops Proposals

Efthimios Skoulakis, Marc Piechaczyk skoulakis@fleming.gr marc.piechaczyk@igmm.cnrs.fr

Webpage Initiatives

Rosa Farràs rfarras@cipf.es

Dissemination Initiatives

Gemma Marfany, Nico Dantuma gmarfany@ub.edu nico.dantuma@ki.se

Networking Initiatives

M.S. Rodriguez, E. Pick, M. Glickman msrodriguez@inbiomed.org elahpic@research.haifa.ac.il Glickman@tx.technion.ac.il

Working Group Leaders

WG1 Protein Modification

mechanisms, crosstalks, properties, structural basis, receptors
Sebastien Leon, Isabelle Jupin
leon.sebastien@ijm.univ-paris-diderot.fr
jupin@ijm.univ-paris-diderot.fr

WG2 Proteolytic Systems

proteasomes, autophagy, lysosomes, apoptosis
Pascale Bomont, Olivier Coux
pascale.bomont@inserm.fr
olivier.coux@crbm.cnrs.fr

WG3 Cell Signalling

signalling cascades, protein traffic, transcriptional regulation
Michael Clague, Henrique Girao
clague@liverpool.ac.uk
hmgirao@fmed.uc.pt

WG4 Quality Control, Misfolding and Aggregation

folding, ERAD, chaperones Wiep Scheper, Petek Ballar w.scheper@vumc.nl petek.ballar@ege.edu.tr

WG5 Cell Proliferation and Differentiation

cell cycle, cell growth, development Dimitris Xirodimas, Christine Blattner dimitris.xirodimas@crbm.cnrs.fr christine.blattner@kit.edu

WG6 Diseases and Biotechnology

cancer, inflammation, neurodegeneration, biotechnology
Arkaitz Carracedo, Makis Skoulakis
acarracedo@cicbiogune.es
skoulakis@fleming.gr